IMPROVING THE ONLINE DOCUMENTATION WORKFLOW

Alin Balasa

alin_balasa@oxygenxml.com

© 2022 Syncro Soft SRL. All rights reserved.










The Tools

- Oxygen XML Editor / Author
 - Content Editing
 - Manual publishing
- Oxygen Publishing Engine
 - Automated publishing
- Oxygen Feedback
 - Comments management
 - Page ratings



Workflow (Part I)





Workflow (Part II)



Receive feedback from users and reviewers



Republish









Access the comments in Oxygen





5. Adjust DITA content



1. Publish DITA to WebHelp Responsive



WebHelp Responsive

- Online help format
- Responsive layout adapts to any screen size
- Extensible & customizable
- Can be deployed:
 - o On the local file system offline help
 - o On an HTTP server online help







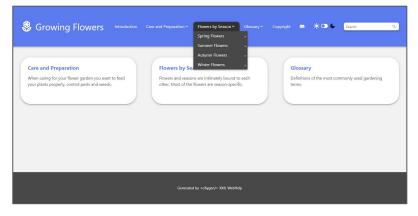


Customizing the output

- Configure transformation parameters
- Change layout and styling using CSS
- Custom HTML fragments
- Add additional resources (such as images and fonts)
- Extend the default processing using XSLT extension points







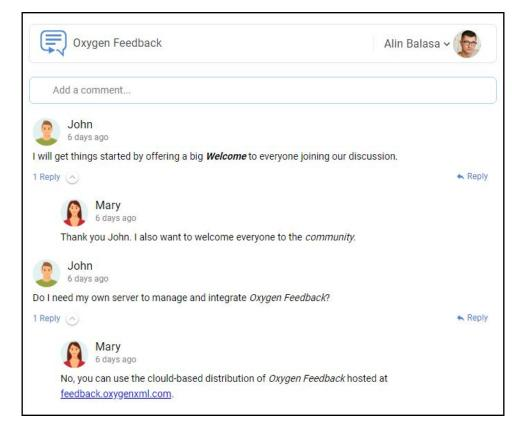


2. Integrate Oxygen Feedback in WebHelp Responsive



Oxygen Feedback

- Comment Management platform specialized for technical documentation websites
- Very easy to configure and integrate in any HTML based pages
- Simple interface for comment moderation
- Support for versioned comments
- Oxygen XML Editor integration





Organization

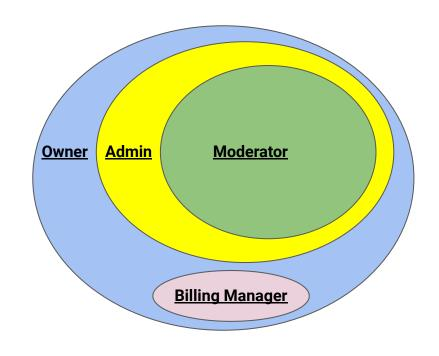
- Organization main concept of the Oxygen Feedback workflow
- All users and site configurations belong to an organization
- Each organization's data is isolated from other organizations
- Each organization can manage levels of access by specifying a user role for each member.





User account

- Organization Members:
 - Moderator
 - Admin
 - Owner
 - Billing Manager (Cloud only)
- User account creation workflows
 - Administration Interface
 - Invitation link
 - Comment component





Embedding Oxygen Feedback Component

- 1. Create a site configuration
- 2. Obtain an installation fragment
- 3. Contribute the fragment in the WebHelp output using the dedicated support

Sample installation fragment:



3. Receive and manage feedback



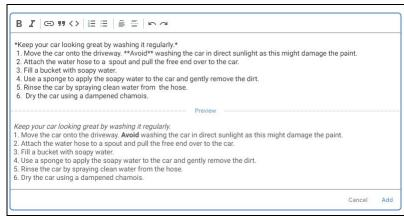
Posting Comments

Roles:

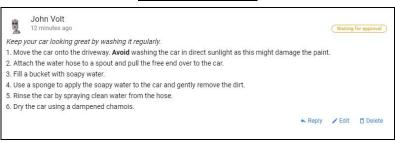
- Regular User
 - has rights to post new comments
 - o their comments require approval
- Trusted comments are automatically approved
- Banned cannot post comments

- Comments types:
 - Global page level
 - Contextual element level

Comment Editor



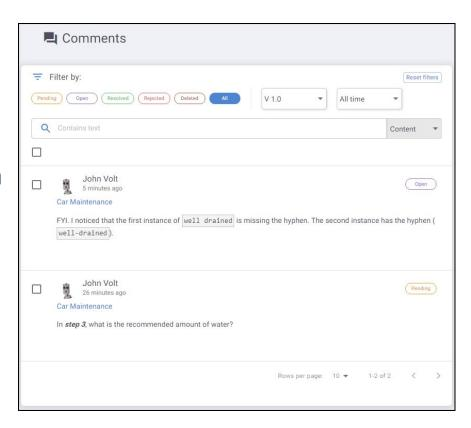






Comments moderation

- Moderator role or higher
- Comments Administration page
- Comments Component embedded in an HTML page
- Approve / reject pending comments



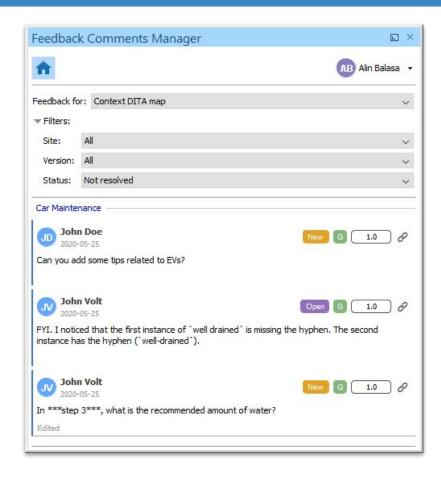


4. Access comments in Oxygen



Oxygen integration

- Oxygen Feedback Connector Plugin
- Contributes a dedicated view
- 2 display modes:
 - Context DITA Map displays the comments for the entire publication
 - Current editor comments associated with the current opened editor (it must be a DITA topic)
- Offers basic comment management actions
- Can trace a comment back to its associated page





5. Adjust DITA content



6. Republish



Conclusion

- Oxygen offers a complete solution for authoring, publishing and collaboration:
 - Use Oxygen XML Editor to edit your documentation
 - Use **Oxygen Publishing Engine** to publish your content
 - Use Oxygen Feedback as a commenting platform





THANK YOU!

Alin Balasa

alin_balasa@sync.ro